DATA SHEET. Model: GL-250.

Self-contained emergency luminaire with nonmaintained functioning of the G Basic Led Series.





Description

Self-contained emergency luminaire for surface mounting, recessed mounting through spring kit, flush mounting through flushing frame or watertight mounting through watertight housing. Illumination through LED strip without internal diffuser.

Modern and sharp-edged design with transparent, soft opal (-8%) or strong opal (-30%) diffuser.

Technical characteristics

Lamp in emergency 5 x LED White 5,700 K

N/A Lamp in maintained Flux in emergency 250 lm Flux in maintained N/A

Charge indicator LED 1 x LED green

Autonomy 1 h

Supply voltage 230 Vac - 50 Hz

Mains power 2.7 W Operation temperature 0 ÷ 40 °C

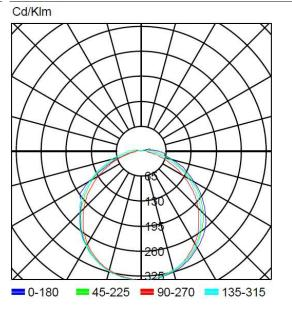
Battery Ni-Cd (HT) 3.6 V - 1.5 Ah

Remote controllable Yes (TL-300) Protection rating IP44 - IK04 **Electrical insulation** Class II

Applicable legislation CE marking (93/68/CEE):

> 2014/35/UE 2014/30/UE 2011/65/UE

Photometric curve



DATA SHEET. Model: GL-250 _ Rev. 01 (February 2024)

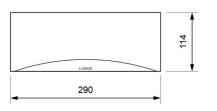


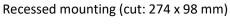


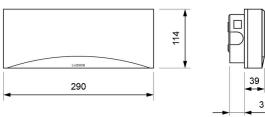


Dimensions

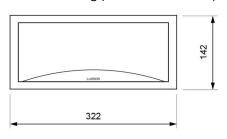
Surface mounting

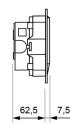




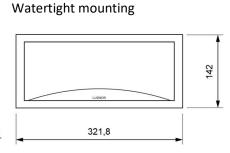


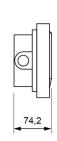
Flush mounting (cut: 298 x 124 mm)





70





Possibility of adding coloured ambient light

Unique features in the market due to the possibility of adding three LEDs of the desired color in the lower part of the luminaire, highlighting its attractive curve.



